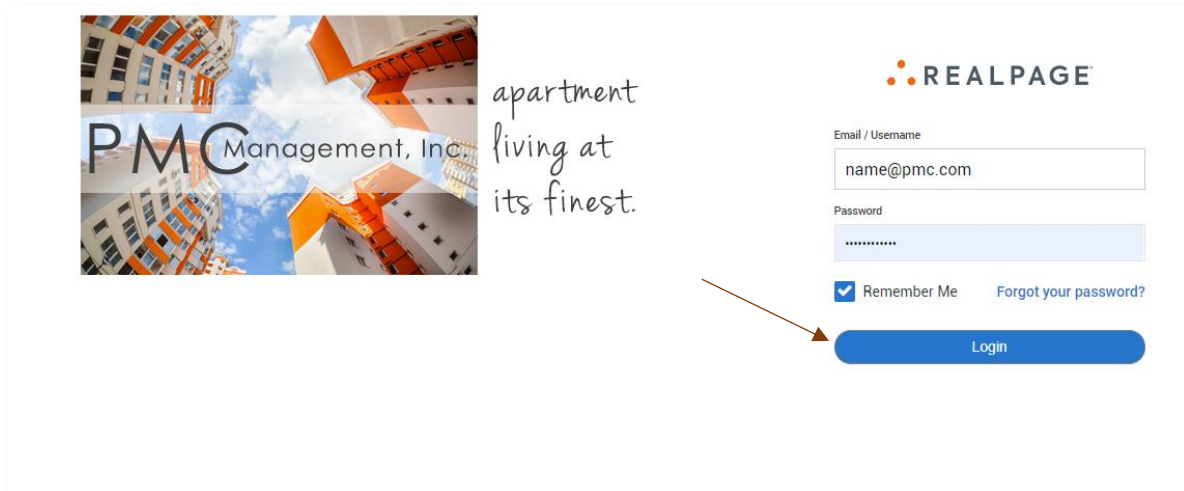


How to access learning for RealPage® Solutions

- 1 First, you need to know how you log into RealPage Solutions.
- 2 Second, you need to know if you use the **Product Learning Portal** or **EasyLMS®** to access RealPage learning.
- 3 Once you have this information, find the appropriate section below and follow the steps provided!

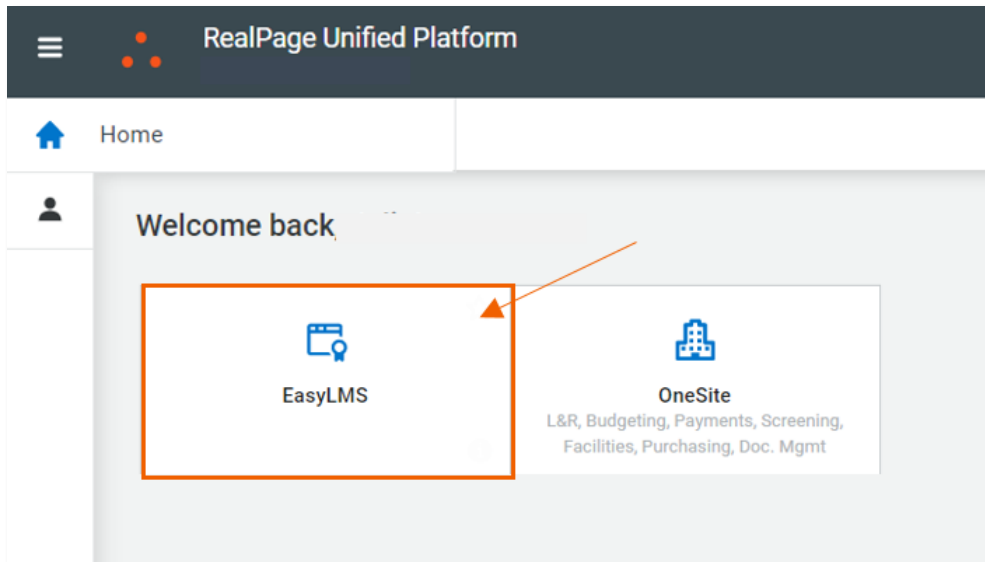
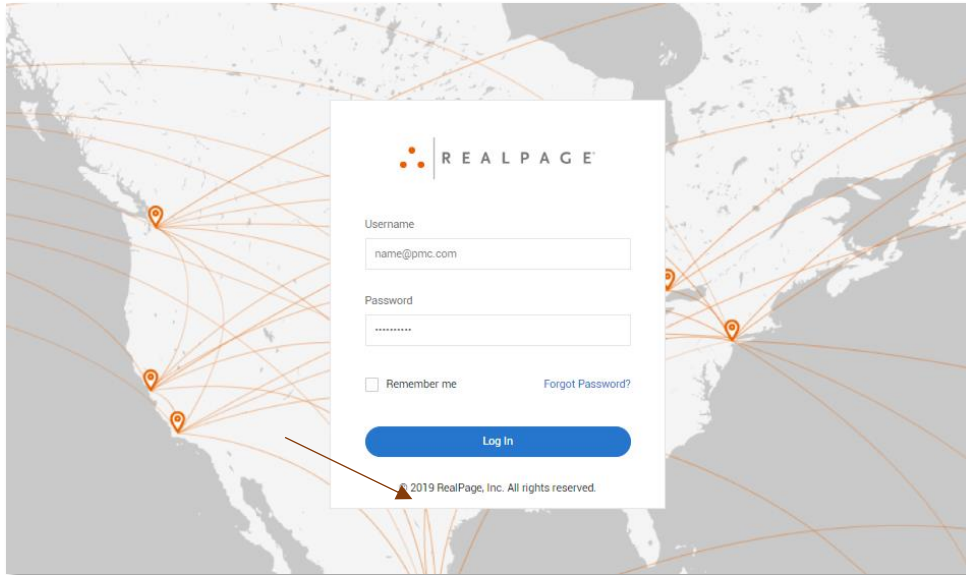
I use a specific webpage to access my RealPage Solution(s) and the **EasyLMS®**.

- ✓ Go to your company's EasyLMS webpage or www.realpagelearning.com.
- ✓ Enter your credentials.
- ✓ Select **Login**.



I use the Unified Platform to log into my RealPage Solutions and the EasyLMS®.

- ✓ Go to www.realpage.com/login.
- ✓ Enter your credentials.
- ✓ Select **Log In**.
- ✓ Select the EasyLMS product tile.



I use a specific webpage to access my RealPage Solution(s) and the Product Learning Portal.

- ✓ Go to [RealPage Learning](#) to access the Product Learning Portal's main login page.
- ✓ Select **Register** if you do not already have an account. Otherwise, enter your credentials and select **Login**.



  **PRODUCT LEARNING PORTAL**

 **REALPAGE**
OUTperform

Email / Username

Password

☒ Remember Me [Forgot your password?](#)

[Login](#)

[Don't have an account?](#) [Need help registering?](#)

[Register](#)

I use the Unified Platform to log into my RealPage Solutions and the **Product Learning Portal**.

- ✓ Select the **Product Learning Portal** tile under Resources.

Note, an account will be automatically created for you if you do not already have one!

